Garbage Separation & Disposal



All garbage should be disposed of in an Otsu City designated garbage bag except for waste paper. Securely close garbage bags before disposal.

Be aware that the standard volume of garbage cannot exceed two 45 liter bags per household on each collection day.



How to Separate

How to Dispose

Burnable Garbage

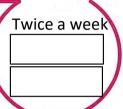
- Kichen waste Rubber, Leather, Fabric products Wood or wooden products Paper Plastic
- products Plastic containers & wrapping with residue Other: household medical waste (consult medical professionals about disposal of syringes & infectious material)

Use products up as much as possible. placing in a garbage bag.



◆Drain water from kitchen waste. ◆ Wood chips and branches must be cut shorter than 40 cm in length & 5 cm in thickness before being placed in a garbage bag. ◆Return used food trays to groceries or

supermarkets if possible. Return old fabric & clothes to local resource collection facilities if possible. \bullet Drop off waste paper at local resource collection facilities or dispose of it on designated waste paper collection days.



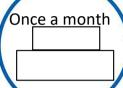
Non-burnable Garbage

Ceramics, dishwareGlass products Lightbulbs & fluorescent lights Other: umbrellas, blades, roof tiles, metal bottle caps, electrical cords, & etc. Small broken products: home appliances & metal items Cosmetic bottles, & etc.



Wrap blades, broken glass, & etc. in paper for safety before disposing of the garbage.

- Place lightbulbs & fluorescent lights in paper or their original outer carton/wrapping when
- Remove batteries from small home appliances.



Waste Paper

Newspaper

ecyclable

Garbage

- Magazines & miscellaneous paper
- Cardboard

XDispose of garbage at local resource collection facilities near your residence if possible.

- Separate waste paper into three types: newspaper, magazines/miscellaneous papers, & cardboard. Tie each pile securely with string that crisscrosses horizontally &
- ♦ Use a paper bag for disposal if a pile is difficult to tie together.
- Do not use Otsu City designated garbage bags or other plastic bags when disposing of waste.



Twice a month






Items with a plastic mark (プ ラ) mark that are clean & without residue







- ♦ Plastic containers that are still covered in residue after washing & other plastic products (wash basins, Tupperware, & etc.) are to be disposed of with burnable garbage.
- Dispose of used food trays at supermarkets or grocery stores if possible.



Cans

- Cans, confectionary tins, baby formula cans
- Aluminum & steel cans
- Spray cans, aerosol cans, & butane





 Completely use up the contents of spray cans, aerosol cans, & butane gas cartridges before disposing of them as they

may cause fires in collection trucks.

- Rinse the inside with water.
- Bring aluminum cans to local resource recovery facilities if possible.

Twice a month 1st / 3rd

Bottles

Glass beverage, food, & spice bottles





- Return empty beer & sake bottles to retailers.
- ◆It is not necessary to remove bottle labels that are difficult to remove.
- Rinse the inside with water.
- Dispose of cosmetic bottles & other bottles not used for food products with non-burnable trash.

Once a month

PET Bottles

Soft drinks, liquors, liquid condiments, & etc.







Crush bottles to minimize their volume.

Twice a month 2nd / 4th

Milk Cartons & Dry batteries

- Milk cartons
- Dry batteries

◆ Wash, dry, and dispose of flattened milk cartons at civil center collection hoxes. ◆ Dispose of aluminum lined goods as burnable garbage. Oused dry batteries should go into collection boxes located at Otsu City Hall's Waste Reduction Promotion Division, civic centers, elementary & junior high schools, or the Kita or Minami Fire Stations. • Return used batteries such as button cell, nickel-cadmium. & lithium ion batteries to retailers.

Put the cap & bottle with plastic container garbage.



Paid Door-to-Door Trash Collection (Oversized/Bulky Garbage)

For inquiries, call the Gomi Call Center (Garbage Call Center) TEL (528) 2761 Hours

- Electric, gas, or kerosene heater appliances
- Furniture & furniture additions
- Bulky hobby or leisure-related items
- ■Ride on toys & baby/toddler equipment
 ■Other



◆Make an appointment by calling the Garbage Call Center one week prior to the

desired pick-up day for paid door-to-door trash collection. Confirm collection days by consulting "Kouhou Otsu" (Otsu City's newsletter), Otsu City's website, or the Garbage Call Center.

◆Applying via fax is possible for those with language, hearing, or vision

(FAX 077(523)2423)

Weekdays 8:40-17:25 (Closed on Saturdays, Sundays, public

**Contact the Garbage Call Center at least one day in advance if you are bringing your garbage to a facility (an application is required). Ex. Bringing garbage to a facility on Monday requires an application to be completed by the previous Friday.

holidays, & New Year holiday period)

